

Join-In for Grid 3

Facebook Messenger





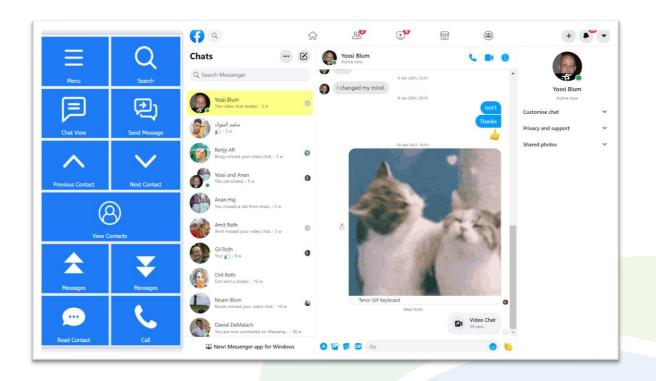


Continue to Facebook Messenger	facebook 🖦	Enal or phone Passand Log in Log in Forgulare account?
	Vou must log in to continue Log in t Email or phone	o Facebook
Training Cards	Pergot	Log In en account? few Account
Log In		
Log Out	English (UK) 71124 42+24 Pyccoall Prançais (Prance) Español anan'has Deutsch Sign Up Log in Messenger Flacebook Lie Vatin People Pages Pag Job Oculus Portal Instagram Local Fundasens Services Voting In Cooles Ad/Choloss[2- Tems Help Facebook 0-3221	Portugui-5 (Staste) Italiano 한편 (王) e celegones Places Games Locations Marketgiace Facebook Pay Groups formation Centre About Create ad Create Page Developers Careers Privacy

Getting Started

- <u>Requirements</u> to use Join-In Facebook Messenger you need a Facebook account. Make sure you have your login and password available.
- <u>Login</u> After selecting *Join-In Facebook Messenger* from your Home Page, follow the sequence – *Login and Info* => *Log In* => *Email or Phone* => enter your Facebook account email or phone number => *Password* => enter your Facebook account password => *Log In*.
- You are now logged into your Facebook account. Select *Continue to Facebook Messenger* to start using the app.
- Join-In Gridsets are available in different languages and optimized for use with different input devices. For most apps there is also a regular 'Full' version and a 'Lite' version with larger buttons and almost identical functionality. Please refer to the Join-In for Grid 3 <u>Getting Started</u> guide for information on how to download the Gridsets that are best for you.



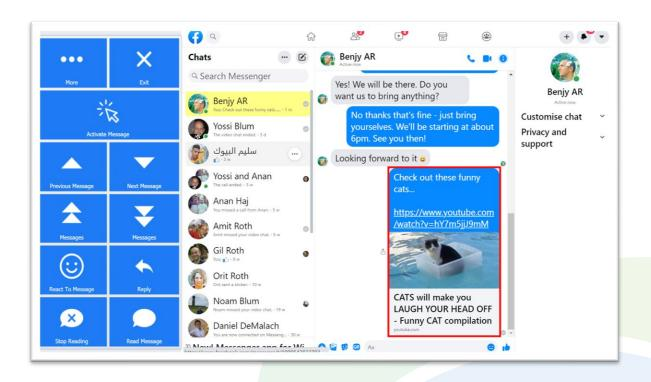


Home

- Menu go to Messenger menu.
- Previous Contact / Next Contact the yellow background highlight shows which one of your chats is currently selected. Use these buttons to navigate up and down in the chats panel on the left side of the browser window.
- **Messages Up / Down** the right side of the browser window shows the message history for the currently selected chat. Use these buttons to scroll up and down.
- **Chat View** the **Messages** buttons only allow you to scroll the message panel. Click **Chat View** to access more features and ways to interact with messages.
- Send Message send a message to the selected chat.
- *View Contacts* open a popup table to find a contact. See <u>Page 6</u>.
- *Read Contact* read the name of the selected contact aloud.
- *Call* initiate an audio or video call with the selected contact.
- **Search** search for new contacts to start a chat.







Chat View

- *Exit* leave chat view and return to *Home* view.
- Previous / Next Message the red highlight border shows the currently selected message. Use these buttons to move up and down to other messages.
- Activate Message if the selected message contains a video or a link, this button will allow you to activate it. A popup Redirect Message will appear after you click – see Page 8.
- *Messages* up and down scroll several messages up or down.
- **React To Message** reply with an emotion to the selected message.
- *Reply* reply to the selected message.
- *Read Message* read the selected message aloud.
- More here you can Delete Message, scroll to the Last Message, or Translate Message.



		(?) (බ	t		Ç]	۲		+ •	
¢	-	Chats	E	0	Benjy AR Active 20 m ago			3		0		
Ba	ick	Q. Search Messenger									Benjy AR	
I		Yossi Blum The video chat e	nded. + 3 d 🥥				Benjy AR re friends on Facebook London, United Kingdor				Active 20 m ago Customise chat	~
Volume Control	Toggle Dark Mode	سلیم الیتوك ۵۰۰۵ w				e-Pep III	contrastic contrast homogener				Privacy and support	~
T-		Benjy AR Benjy missed you	ar video chat 3 w									
Toggle Enlarge Text	Toggle Auto Read	Yossi and Anar The call ended		0	test		06/12/2020, 09:28					
-	(登	Anan Haj You missed a cal	from Anan 5 w	0	Missed vi 09:29	deo chat						
Join-In 1		Amit Roth Amit missed you	r video chat 5 w					8	Video 0 09:30	hat		
٤̈́	•••	Gil Roth Your ⊉ - 8 w	0	0	Missed vi 09:31	deo chat	16/12/2020, 09:51					
CC2 Utilities	More Options	Orit Roth Orit sent a sticke	r 10 w					8	Video o	-		
G	<i>a</i>	Noam Blum Noam missed yo	ur video chat. + 19 w				27/12/2020, 17:27					
Grid E	シ	Daniel DeMala You are now con	ich nected on Messeng 30 w						Video C 5:27 PM	ihat 😡		
Grid Ex	xpiorer	New! Messeng	er app for Windows	0	Aa				e			

Menu

- *Volume Control* mute the computer volume, or change the volume level
- **Toggle Enlarge Text** toggle between enlarged and regular text size. The caption (on or off) changes in accordance with the current settings. You can control the percentage of change in text in the **Additional Options**.
- Toggle Auto-Read toggle auto-read on or off.
- **Toggle Dark Mode** toggle Facebook Messenger dark theme on or off.
- Utilities Recover or reopen Facebook Messenger, Block Touch or Allow Touch access, close windows you do not need, close popup messages, zoom in or zoom out...
- Additional Options adjust text enlargement settings.
- Join-In Settings access the Join-In Settings app.
- *Grid Explorer* exit Join-In Facebook Messenger.



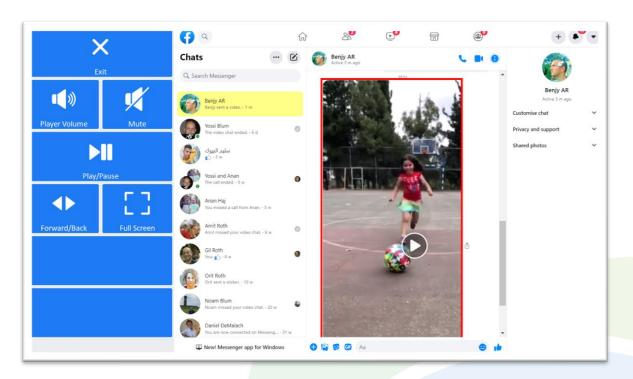
Paule Selection	rs: Blum	Miriam Roth	Gil Roth	Benjy AR		
Go Back After Selection	Amit Roth	Daniel Rote	المراكبون المراكبيون	Yossi and Anan Haj		
			Q. Search Facebook	10 ar u	г ш Ф	🖝 Robert 🕐 🍽 💌
			Chats 🗹	Gil Roth Active 19 hage		1536
	Pau	e Selection	Q. Search Messenger			Ut Video chat
			Vosi Blum Lam a beautiful person - 1 d		10/10/2520, 10:44	Video chat
			Miriam Roth Miriam missed your video chat 1 w		10/10/2020, 12/23	
			Gil Roth The video chat ended: - 1 w			Video chat 40 secs
		<u>ب</u>	Berjy AR The video shat ended 1 w		25/79/2020, 09/34	Video chat Miseci
	Go Back	After Selection	Amit Roth You and Amit Roth are celebrating 1 4 w		25/07/2020, 12:57	איני רשה לאינאו בירה
			Daniel Rote You and Daniel Rote are criebrating 5 w		26/11/2120, 1727	Audio call 1257
			سليم السوك ١٠٠٠ - ٢٥ ه		7.949 2021, 2725	
			Yossi and Anan Haj The call ended 17 w	1		Are you there man?
			Anan Haj You missed a call from Anan 17 w			
			Crit Ruth Crit sent a sticker 22 w			Video chat
	▶ ■		Noam Blum Noam missed your video chat 31	Click 'C	Bo Back After Selection'	good / the you all this morning
			Daniel DeMalach You are now connected on Messeng			Video Chat
			Apple Music New! Messencer app for Windows	6 5 6 0 k		· ·

View Contacts

- Clicking *View Contacts* in opens a popup table to display all your chats, in order of how recently they have been active. You will be redirected to a menu toolbar to help you choose one based on your accessibility settings.
- The buttons you see here depend on which control method your Gridset is optimized for; *Switch, Eye Gaze, Touch* or *Mouse Dwell*. Consult the <u>Join-In</u> <u>Settings</u> training cards for more information on how different versions of Join-In Gridsets work in situations like this.
- If you are using the *Eye Gaze, Touch* or *Mouse Dwell* optimized versions of Join-In SMS, you will see a popup *Redirect Message* appear at the bottom of the page after selecting a contact.







Video Player

- *Exit* close the video message.
- Play / Pause play or pause the current video.
- Forward / Back go to a page allowing you to jump forward or backward in the video being played.
- *Player Volume* go to a page with video volume controls.
- Full Screen view your video at full size with Join-In Full Screen Video Player.



Redirect Messages

- Join-In Facebook Messenger allows you to interact with different types of messages.
- Clicking Activate Message in when a message is selected in the Chat View will make a popup Redirect Message appear at the bottom of the page.
- When you see this message, click the *Redirect Button* (e.g. *Open Video Post, Visit Webpage, Open YouTube Video, etc.*) to redirect to the page you need.
- Redirect Buttons appear in different colors to the main theme. This is to emphasise that they are expected to work alongside a popup message. Always check for a message before clicking a button with different colors.

